Report on Domestic Violence Related Homicides for Calendar Year 2022 Reporting Requirements and Implementation

North Carolina Department of Public Safety

At the request of the Department of Public Safety, the North Carolina State Bureau of Investigation collects this information from other law enforcement agencies, throughout the state. This information is simply collected and forwarded to the SBI voluntarily by those agencies. The SBI has not validated each claim individually.

Reporting Requirements

North Carolina General Statute 143B-901 directs all state and local law enforcement agencies to report specific information regarding domestic violence related homicides, to the NC Department of Public Safety. Pursuant to this statute, the NC State Bureau of Investigation has developed the Domestic Violence Related Homicide Report form, in consultation with the NC Council for Women/Domestic Violence Commission, the NC Sheriffs Association, and the NC Association of Chiefs of Police. Each law enforcement agency in North Carolina must complete a report for each domestic violence related homicide, committed within that agency's jurisdiction. The report is to be completed upon the filing of charges, or when charges would have been filed against the offender if other circumstances, (like the death of the offender) had not intervened. Reporting of domestic violence related homicides is an ongoing requirement for all state and local law enforcement agencies. The State Bureau of Investigation collects this information and reports it to the General Assembly, through the Secretary of the Department of Public Safety.

§ 143B-901. Reporting system and database on certain domestic-violence-related homicides; reports by law enforcement agencies required; annual report to the General Assembly.

The Department of Public Safety, in consultation with the North Carolina Council for Women/Domestic Violence Commission, the North Carolina Sheriffs' Association, and the North Carolina Association of Chiefs of Police, shall develop a reporting system and database that reflects the number of homicides in the State where the offender and the victim had a personal relationship, as defined by G.S. 50B-1(b). The information in the database shall also include the type of personal relationship that existed between the offender and the victim, whether the victim had obtained an order pursuant to G.S. 50B-3, and whether there was a pending charge for which the offender was on pretrial release pursuant to G.S. 15A-534.1. All State and local law enforcement agencies shall report information to the Department of Public Safety upon making a determination that a homicide meets the reporting system's criteria. The report shall be made in the format adopted by the Department of Public Safety. The Department of Public Safety shall report to the Joint Legislative Oversight Committee on Justice and Public Safety, no later than April 1 of each year, with the data collected for the previous calendar year. (2007-14, s. 2; 2014-100, ss. 17.1(g), (rr).)

Report on Domestic Violence Related Homicides for Calendar Year 2022

Statistics

There were 115 victims of domestic violence related homicide during calendar year 2022. This represents a 22.3% decrease from the 148 individual victims reported for calendar year 2021. The 2022 incidents catalogued 142 offenders, which is 11 more offenders than was reported in 2020.

Additional information reported is as follows:

- ♦ 66 victims were female
- ♦ 49 victims were male
- ♦ 85 offenders were male
- ♦ 30 offenders were female
- ♦ Eight of the 115 victims in 2022 had previously taken out protective orders when the homicide occurred. Three of those protective orders were current (active) at the time the homicide occurred.
- Five of the offenders reported were participating in a pre-trial release program, for a crime of aggravated assault, when the homicide occurred.

Information in this report represents data submitted to the SBI by state and local law enforcement agencies as of March 3, 2022. Offender count may differ from the victim count because single victims may have more than one offender and one offender might have multiple victims.

Gender Percentages for Reported Data – Calendar Year 2022

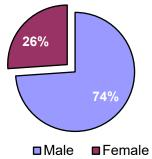
1 611	laic	IAIG	שוג
Ct	% Tot	Ct	% Tot
66	57.4	49	42.6
	57%		43%
	■ Ma	ale ■ F	emale

Victim Gender

Male

Female

Off Gender							
le							
% Tot							
73.9							



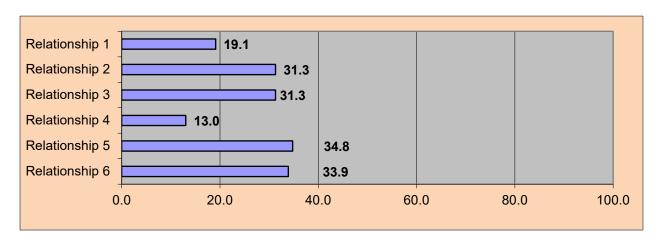
Relationships Between Victim and Offender, as a Percent of Total Reports in 2022

Relationships Defined in G.S. 50B-1(b)

R	1	R	2	R	.3	R	4	R	.5	R	.6
Count	% Of Total										
22	19.1%	36	31.3%	36	31.3%	15	13.0%	40	34.8%	39	33.9%

Relationship Between Victim and Offender as a Percent of Total Reports in 2022

Percentage of total reports will exceed 100% because a single offense can involve more than one relationship code.



Note that one victim/offender pair could be represented in more than one relationship group.

Relationship 1

Current or former spouses

Relationship 2

Persons of opposite sex who live together, or have lived together

Relationship 3

Related as parents and children, including others acting in loco parentis to a minor child, or as grandparents and grandchildren

Relationship 4

Have a child in common

Relationship 5

Current or former household members

Domestic Violence Report March 21, 2023 Page 4

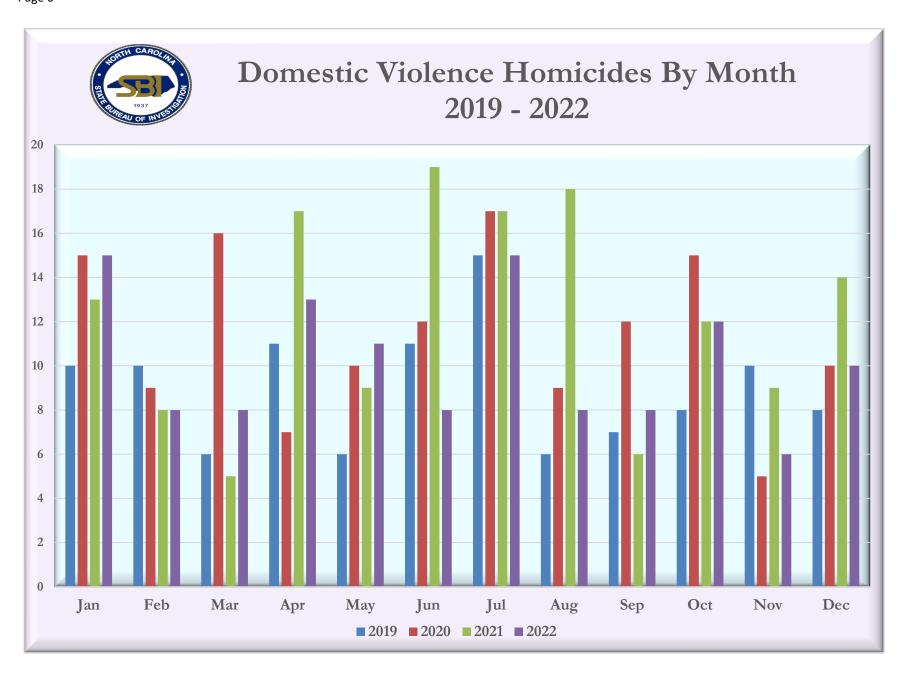
Relationship 6

Persons of the opposite sex who are in a dating relationship or have been in a dating relationship. A dating relationship is one wherein the parties are romantically involved over time, and on a continuous basis, during the relationship. A casual acquaintance or ordinary fraternization between persons in a business or social context is not a dating relationship.

Domestic Violence Related Homicides Monthly Totals, 2013 – 2022

	Jan	Feb	Mar	Apr	May	Jun	Jul	Aug	Sep	Oct	Nov	Dec
2013	17	7	6	7	12	16	6	9	18	12	9	10
2014	7	10	11	7	7	7	5	8	12	9	11	17
2015	7	11	4	6	7	4	10	9	10	7	6	10
2016	8	8	6	5	8	9	11	13	11	7	10	8
2017	9	8	11	8	7	10	14	7	10	6	8	11
2018	10	4	8	12	10	4	9	9	13	4	14	6
2019	10	10	6	11	6	11	15	6	7	8	10	8
2020	15	9	16	7	10	12	17	9	12	15	5	10
2021	13	8	5	17	9	19	17	18	6	12	9	14
2022	15	8	8	13	11	8	15	8	8	12	6	10





Domestic Violence Related Homicides, By County 2018 - 2022

County	2018	2019	2020	2021	2022
Alamance	1	3	1	3	0
Alexander	0	3	2	0	1
Alleghany	0	0	1	0	0
Anson	1	1	0	0	1
Ashe	0	0	0	0	0
Avery	0	1	1	2	0
Beaufort	0	1	2	2	0
Bertie	0	0	0	1	0
Bladen	0	0	0	5	0
Brunswick	1	1	3	1	1
Buncombe	4	1	3	4	0
Burke	2	1	0	0	0
Cabarrus	3	0	1	3	2
Caldwell	0	0	0	5	1
Camden	0	0	1	0	0
Carteret	1	2	1	1	0
Caswell	1	0	0	0	1
Catawba	4	3	0	4	6
Chatham	1	2	1	0	1
Cherokee	2	0	0	0	1
Clay	0	0	0	1	0
Cleveland	4	0	0	1	0
Columbus	1	1	0	0	2
Craven	0	1	10	1	2
Cumberland	6	6	10	4	14
Currituck	2	0	0	0	0
Dare	0	0	1	0	0
Davidson	0	0	2	2	2
Davie	1	0	1	2	4
Duplin	0	0	2	1	0
Durham	2	5	3	2	0
Edgecombe	0	0	0	1	9
Forsyth	5	7	6	8	5
Franklin	0	0	1	2	0
Gaston	0	0	4	3	0
Gates	0	1	0	0	1
Graham	1	0	0	0	0
Granville	1	0	0	0	2
Greene	0	0	1	1	0
Guilford	4	7	10	12	6

Domestic Violence Related Homicides, By County 2018 - 2022

County	2018	2019	2020	2021	2022
Halifax	1	0	1	1	2
Harnett	2	4	1	0	2
Haywood	0	0	2	0	1
Henderson	1	0	0	1	2
Hertford	0	0	0	0	0
Hoke	0	0	2	0	0
Iredell	0	0	1	3	1
Jackson	0	1	2	0	0
Johnston	4	3	4	2	1
Jones	0	1	1	0	0
Lee	0	1	1	1	0
Lenoir	0	0	1	2	0
Lincoln	0	1	0	0	1
Macon	0	1	0	2	1
Madison	0	0	0	0	0
Martin	0	0	0	1	1
McDowell	0	0	1	0	0
Mecklenburg	9	12	17	9	5
Mitchell	0	0	0	0	0
Montgomery	0	0	0	0	0
Moore	1	1	0	0	0
Nash	0	2	0	1	0
New Hanover	0	2	0	3	2
Northampton	0	0	0	0	0
Onslow	0	1	0	1	2
Orange	0	2	0	1	2
Pamlico	1	0	0	0	0
Pasquotank	1	0	1	0	0
Pender	0	0	0	1	0
Person	0	0	1	0	1
Pitt	2	0	6	1	6
Polk	2	0	0	0	0
Randolph	1	2	0	2	1
Richmond	3	0	2	1	1
Robeson	4	4	3	8	6
Rockingham	3	0	1	0	0
Rowan	1	1	0	1	3
Rutherford	0	0	0	1	0
Sampson	2	1	0	1	1
Scotland	0	0	1	1	1
Stanly	0	0	0	0	0
Stokes	3	0	0	1	1

Domestic Violence Related Homicides, By County 2018 - 2022

County	2018	2019	2020	2021	2022
Surry	2	0	4	0	1
Swain	0	0	0	0	0
Transylvania	1	0	0	0	0
Union	0	3	0	2	2
Vance	2	2	4	0	1
Wake	8	5	9	13	4
Warren	1	2	0	0	0
Watauga	0	2	0	2	0
Wayne	1	1	1	6	1
Wilkes	2	2	1	2	1
Wilson	0	1	1	2	3
Yadkin	1	0	0	2	0
Yancey	0	0	0	1	3

APPENDICES

APPENDIX A - 2022 DOMESTIC VIOLENCE RELATED HOMICIDE REPORT FORM

APPENDIX B - 2022 HATE CRIME / DOMESTIC VIOLENCE HOMIDICE / DEADLY FORCE SUMMARY REPORT FORM

Domestic Violence Relate	ed Homicide Report
INSTRUCTIONS	
Pursuant to NC Gen. Stat. § 143B-901, complete this form for homicides in defined in NC Gen. Stat. § 50B-1(b) between the victim and the offender. I charges would have been filed against the offender but for other circumstan each qualifying homicide. You may file directly by emailing the form to DI electronically, fax to (919) 431-1638 If you have any questions regarding to	This form should be completed upon the filing of charges, or whe aces (i.e. the offender is now deceased). Complete one form for Whomicidereport@ncsbi.gov If you are unable to submit
Keporting Agency	Agency OKI
	1 .
OCA Agency Contact Name	Agency Contact Phone
Date of Arrest: Date of O	Hones:
Day of C	
RELATIONSHIP BETWEEN VICTIM AND OFFENDER	
Victim's Relationship to Offender Please check all that apply. Example: The victim and the	se offender are
Current or former spouses	
Persons of opposite sex who live together or have lived together	
Related as parents and children, including others acting in loco parentis to a mino	r child, or as grandparents and grandchildren
Have a child in common	
Current or former household members	
Persons of the opposite sex who are in a dating relationship or have been in a dati	
involved over time and on a continuous basis during the course of the relationship or social context is not a dating relationship.	 A casual acquamtance or ordinary frateringation between persons in a business
Gender of the Victim: MALE FEMALE * Complete one report PER	VICTIM
Gender of the Offender:MALE (// multiple, enter #)FEMALE (// multiple,	micr*)
PROTECTIVE ORDER	
Had a Protective Order been issued pursuant to G.S. § 50B-3 to the victim against the offender YESNO	.7
If yes, was it current?	
YESNO	
Were firearms ordered surrendered pursuant to the protective order (G.S. § 50B-3.1)?	
YESNO	
OFFENDER INFORMATION	
Was the Offender on pretrial release pursuant to G.S. § 15A-534.1 for a crime of domestic viol YES NO	isace?
If yes, for what charge? (Please list statute number and short title)	
Was the victim of the homicide also the victim of the prior crime for which the offender was or	n pretrial release?

SBI - ### Pending

Signature of Person Completing Report

North Carolina State Bureau of Investigation

Title



NORTH CAROLINA STATE BUREAU OF INVESTIGATION CRIME REPORTING UNIT

DOMESTIC VIOLENCE HOMICIDE - DEADLY FORCE

Offenses Known to Law Enforcement 2022

Summary Report

This report, as required by North Carolina General Statute § 143B-902, is to be completed once a year and forwarded to the State Bureau of Investigation's Crime Reporting Unit by **January 30th**. This report is to indicate the total number of domestic violence homicides and deaths as a result of deadly force that occurred in your jurisdiction during the year.

INSTRUCTIONS

- Report the number of domestic-violence-related homicides reported to your agency for EACH MONTH.
- Report the number of **deaths resulting from the use of deadly force** by a law enforcement officer in your agency during the course and scope of their official duties.
- ► If there are no incidents in any month, you must report "0" for that month for each type of incident. Do not leave any month blank.
- ► If you have any domestic-violence-related homicides and have not already reported these, you **must** submit a corresponding Domestic-Violence-Related Homicide Report along with this form.
- ▶ If no incidents occurred, submit only this COMPLETED Summary Report to:

Submit to: NC State Bureau of Investigation Crime Reporting Unit

P.O. Box 29500

Raleigh, NC 27626

Fax: (919) 431-1638 Email: SBCrimeReport@ncsbi.gov

REMEM	BER! If you had no in	cidents in a month, you m	nust report "0" f	or that month for eac	h column.
Month	2022 Number of DV Homicides	2022 Number of Deaths by Deadly Force	Month	2022 Number of DV Homicides	2022 Number of Deaths by Deadly Force
January			July		
February			August		
March			September		
April			October		
May			November		
June			December		
e of Prepare	er/Title			e Number	