Report on Domestic Violence Related Homicides for Calendar Year 2024 Reporting Requirements and Implementation

North Carolina State Bureau of Investigation

At the request of the Department of Public Safety, the North Carolina State Bureau of Investigation collects this information from other law enforcement agencies throughout the state. This information is simply collected and forwarded to the SBI voluntarily by those agencies. The SBI has not validated each claim individually.

Reporting Requirements

North Carolina General Statute 143B-901 directs all state and local law enforcement agencies to report specific information regarding domestic violence related homicides to the North Carolina Department of Public Safety. Pursuant to this statute, the North Carolina State Bureau of Investigation has developed the Domestic Violence Related Homicide Report form, in consultation with the NC Council for Women/Domestic Violence Commission, the NC Sheriffs Association, and the NC Association of Chiefs of Police. Each law enforcement agency in North Carolina must complete a report for each domestic violence related homicide committed within that agency's jurisdiction. The report is to be completed upon the filing of charges, or when charges would have been filed against the offender if other circumstances, like the death of the offender, had not intervened. Reporting of domestic violence related homicides is an ongoing requirement for all state and local law enforcement agencies. The State Bureau of Investigation collects this information and reports it to the General Assembly.

§ 143B-901. Reporting system and database on certain domestic-violence-related homicides; reports by law enforcement agencies required; annual report to the General Assembly.

The Department of Public Safety, in consultation with the North Carolina Council for Women/Domestic Violence Commission, the North Carolina Sheriffs' Association, and the North Carolina Association of Chiefs of Police, shall develop a reporting system and database that reflects the number of homicides in the State where the offender and the victim had a personal relationship, as defined by G.S. 50B-1(b). The information in the database shall also include the type of personal relationship that existed between the offender and the victim, whether the victim had obtained an order pursuant to G.S. 50B-3, and whether there was a pending charge for which the offender was on pretrial release pursuant to G.S. 15A-534.1. All State and local law enforcement agencies shall report information to the Department of Public Safety upon making a determination that a homicide meets the reporting system's criteria. The report shall be made in the format adopted by the Department of Public Safety. The Department of Public Safety shall report to the Joint Legislative Oversight Committee on Justice and Public Safety, no later than April 1 of each year, with the data collected for the previous calendar year. (2007-14, s. 2; 2014-100, ss. 17.1(g), (rr).)

Report on Domestic Violence Related Homicides for Calendar Year 2024

Statistics

There were 155 victims of domestic violence related homicide during calendar year 2024. This represents a 14.8% increase from the 135 individual victims reported for calendar year 2023. The 2024 incidents catalogued 155 offenders, which is 27 more offenders than reported in 2023.

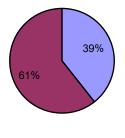
Additional information reported is as follows:

- 94 victims were female
- 61 victims were male
- 111 offenders were male
- 44 offenders were female
- Six of the 155 victims in 2024 had previously taken out protective orders when the homicide occurred. Three of those protective orders were current (active) at the time the homicide occurred.
- Only four of the offenders reported were participating in a pre-trial release program, for a crime of aggravated assault, when the homicide occurred.

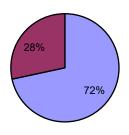
Information in this report represents data submitted to the SBI by state and local law enforcement agencies as of March 17, 2024. The offender count may differ from the victim count because single victims may have more than one offender and one offender might have multiple victims.

Gender Percentages for Reported Data – Calendar Year 2024

Victim Gender						
Fen	nale	Male				
Ct	% Tot	Ct	% Tot			
94	60.6	61	39.4			



	Offender Gender						
Fe	emale	Male					
Ct	% Tot	Ct	% Tot				
44	28.4	111	71.6				





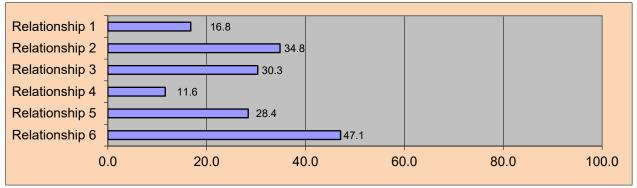
Relationships Between Victim and Offender, as a Percent of Total Reports in 2024

Relationships Defined in G.S. 50B-1(b)

Ct	% Tot										
26	16.8	54	34.8	47	30.3	18	11.6	44	28.4	73	47.1

Relationship Between Victim and Offender as a Percent of Total Reports in 2024

The cumulative percentage of total reports exceeds 100%. A single offense can involve more than one relationship code.



Note that one victim/offender pair could be represented in more than one relationship group.

Relationship 1

Current or former spouses

Relationship 2

Persons of opposite sex who live together, or have lived together

Relationship 3

Related as parents and children, including others acting in loco parentis to a minor child, or as grandparents and grandchildren

Relationship 4 Have a child in common

Relationship 5

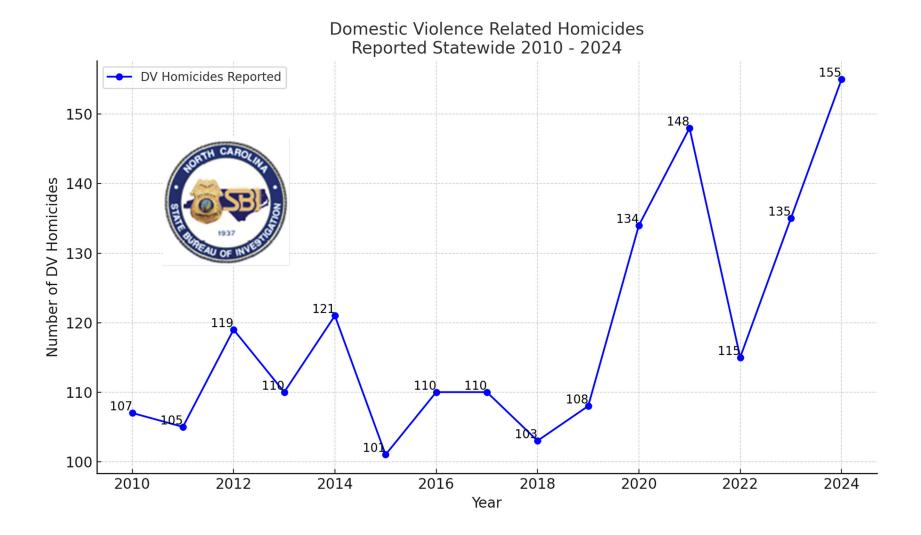
Current or former household members

Relationship 6

Persons of the opposite sex who are in a dating relationship or have been in a dating relationship. A dating relationship is one wherein the parties are romantically involved over time, and on a continuous basis, during the relationship. A casual acquaintance or ordinary fraternization between persons in a business or social context is not a dating relationship.

Domestic Violence Related Homicides Monthly Totals, 2015 – 2024

	Jan	Feb	Mar	Apr	May	Jun	Jul	Aug	Sep	Oct	Nov	Dec
2015	7	11	4	6	7	4	10	9	10	7	6	10
2016	8	8	6	5	8	9	11	13	11	7	10	8
2017	9	8	11	8	7	10	14	7	10	6	8	11
2018	10	4	8	12	10	4	9	9	13	4	14	6
2019	10	10	6	11	6	11	15	6	7	8	10	8
2020	15	9	16	7	10	12	17	9	12	15	5	10
2021	13	8	5	17	9	19	17	18	6	12	9	14
2022	15	8	8	13	11	8	15	8	8	12	6	10
2023	17	9	8	13	9	17	8	7	16	8	13	10
2024	17	9	18	16	19	8	15	8	10	11	13	11



Domestic Violence Related Homicides, By County 2020 - 2024

County	2020	2021	2022	2023	2024
Alamance	1	3	0	0	3
Alexander	2	0	1	0	2
Alleghany	1	0	0	0	0
Anson	0	0	1	0	0
Ashe	0	0	0	0	0
Avery	1	2	0	0	0
Beaufort	2	2	0	2	0
Bertie	0	1	0	0	0
Bladen	0	5	0	2	1
Brunswick	3	1	1	0	1
Buncombe	3	4	0	4	4
Burke	0	0	0	1	2
Cabarrus	1	3	2	2	2
Caldwell	0	5	1	1	2
Camden	1	0	0	1	1
Carteret	1	1	0	1	1
Caswell	0	0	1	0	0
Catawba	0	4	6	0	7
Chatham	1	0	1	1	0
Cherokee	0	0	1	1	4
Chowan	0	0	0	0	1
Clay	0	1	0	0	1
Cleveland	0	1	0	2	1
Columbus	0	0	2	1	4
Craven	10	1	2	5	0
Cumberland	10	4	14	12	9
Currituck	0	0	0	1	1
Dare	1	0	0	0	0
Davidson	2	2	2	0	0
Davie	1	2	4	0	2
Duplin	2	1	0	0	1
Durham	3	2	0	4	5
Edgecombe	0	1	9	1	3
Forsyth	6	8	5	10	4
Franklin	1	2	0	1	0
Gaston	4	3	0	5	5
Gates	0	0	1	0	0
Graham	0	0	0	0	0
Granville	0	0	2	0	0
Greene	1	1	0	1	0
Guilford	10	12	6	15	2

County	2020	2021	2022	2023	2024
Halifax	1	1	2	2	2
Harnett	1	0	2	0	2
Haywood	2	0	1	0	3
Henderson	0	1	2	0	2
Hertford	0	0	0	0	0
Hoke	2	0	0	1	0
Hyde	0	0	0	0	0
Iredell	1	3	1	3	2
Jackson	2	0	0	0	0
Johnston	4	2	1	2	3
Jones	1	0	0	0	0
Lee	1	1	0	0	1
Lenoir	1	2	0	1	0
Lincoln	0	0	1	2	0
Macon	0	2	1	0	0
Madison	0	0	0	0	1
Martin	0	1	1	0	1
McDowell	1	0	0	0	1
Mecklenburg	17	9	5	10	12
Mitchell	0	0	0	0	0
Montgomery	0	0	0	1	0
Moore	0	0	0	0	1
Nash	0	1	0	2	1
New Hanover	0	3	2	3	4
Northampton	0	0	0	0	0
Onslow	0	1	2	0	1
Orange	0	1	2	1	1
Pamlico	0	0	0	0	0
Pasquotank	1	0	0	0	0
Pender	0	1	0	0	0
Perquimans	0	0	0	0	0
Person	1	0	1	1	1
Pitt	6	1	6	4	3
Polk	0	0	0	2	0
Randolph	0	2	1	0	0
Richmond	2	1	1	0	1
Robeson	3	8	6	6	7
Rockingham	1	0	0	1	0
Rowan	0	1	3	2	2
Rutherford	0	1	0	1	0
Sampson	0	1	1	2	0
Scotland	1	1	1	0	0

Domestic Violence Related Homicides, By County 2020 - 2024

Domestic Violence Related Homicides, By County
2020 - 2024

County	2020	2021	2022	2023	2024
Stanly	0	0	0	1	0
Stokes	0	1	1	0	1
Surry	4	0	1	1	2
Swain	0	0	0	0	0
Transylvania	0	0	0	0	0
Tyrrell	0	0	0	0	0
Union	0	2	2	1	0
Vance	4	0	1	1	0
Wake	9	13	4	6	11
Warren	0	0	0	0	2
Washington	0	0	0	0	0
Watauga	0	2	0	0	0
Wayne	1	6	1	1	2
Wilkes	1	2	1	1	1
Wilson	1	2	3	2	7
Yadkin	0	2	0	0	1
Yancey	0	1	3	0	0

APPENDICES

APPENDIX A - 2024 DOMESTIC VIOLENCE RELATED HOMICIDE REPORT FORM

APPENDIX B - 2024 HATE CRIME / DOMESTIC VIOLENCE HOMIDICE / DEADLY FORCE SUMMARY REPORT FORM

Domestic Violence Related Homicide Report								
INSTRUCTIONS								
defined in NC Gen. Stat. § 50E charges would have been filed each qualifying homicide. You	8-1(b) between the victim a against the offender but for a may file directly by email	and the offender. This form should be or other circumstances (i.e. the offend	where there is a personal relationship as e completed upon the filing of charges, or when er is now deceased). Complete one form for <u>incohi gov</u> If you are unable to submit BI Crime Reporting (919) 582-8680.					
Keparting Agency			Agency ORI					
OCA	Agency Contact Name		Agency Contact Phone					
Date of Arrest:		Date of Offense:	•					
RELATIONSHIP BETWEE	N VICTIM AND OFFEN	IDER						
Victim's Relationship to Offender J	Please check all that apply. Exam	nple: The victim and the offender are						
Current or former spouse	6							
Persons of opposite sex w	aho live together or have lived tog	gether						
Related as parents and children, including others acting in loco parentis to a minor child, or as grandparents and grandchildren								
Have a child in common	Have a child in common							
Current or former househ	old members							
	n a continuous basis during the co		g relationship is one wherein the parties are romantically e or ordinary fraternization between persons in a business					
Gender of the Victim: MA	ALEFEMALE *	Complete one report PER VICTIM						
Gender of the Offender:MA	LE (l'anultiple, enter #)	FEMALE (() multiple, enter #)						
PROTECTIVE ORDER								
Had a Protective Order been issued put	rsuant to G.S. § 50B-3 to the victi	im against the offender ?						
YESNO	-	-						
If yes, was it current?								
YESNO								
Were frearms ordered surrendered put YES NO	rsuant to the protective order (G.S	5. § 30 B-3.1) ?						
OFFENDER INFORMATIO)N							
Was the Offender on pretrial release po YES NO	ursuant to G.S. § 15A-534.1 for a	crime of domestic violence?						
If yes, for what charge? (Please list sta	stute number and short title)							
	,							
Was the victim of the homicide also the YES NO	e victim of the prior crime for whi	ich the offender was on pretrial release?						

Signature of Person Completing Report

Title

SBI - ### Pending

North Carolina State Bureau of Investigation

Domestic Violence Report March 21, 2024 Appendix B



NORTH CAROLINA STATE BUREAU OF INVESTIGATION CRIME REPORTING UNIT

DOMESTIC VIOLENCE HOMICIDE – DEADLY FORCE

Offenses Known to Law Enforcement 2024

Summary Report

This report, as required by North Carolina General Statute § 143B-902, is to be completed once a year and forwarded to the State Bureau of Investigation's Crime Reporting Unit by **January 30th**. This report is to indicate the total number of domestic violence homicides and deaths as a result of deadly force that occurred in your jurisdiction during the year.

INSTRUCTIONS

- Report the number of **domestic-violence-related homicides** reported to your agency for EACH MONTH.
- Report the number of **deaths resulting from the use of deadly force** by a law enforcement officer in your agency during the course and scope of their official duties.
- If there are no incidents in any month, you must report "0" for that month for each type of incident. Do not leave any month blank.
- If you have any domestic-violence-related homicides and have not already reported these, you must submit a corresponding Domestic-Violence-Related Homicide Report along with this form.
- ▶ If no incidents occurred, submit only this COMPLETED Summary Report to:

Submit to:	NC State Bureau of Investigation Crime Reporting Unit				
	P.O. Box 29500				
	Raleigh, NC 27626				
Fax:	(919) 431-1638	Email: <u>SBCrimeReport@ncsbi.gov</u>			

Agency Name:

ORI:

REMEMBER! If you had no incidents in a month, you must report "0" for that month for each column.

[2024	2024		2024	2024
-	Month	Number of DV Homicides	Number of Deaths by Deadly Force	Month	Number of DV Homicides	Number of Deaths by Deadly Force
	January			July		
	February			August		
	March			September		
	April			October		
	Мау			November		
-	June			December		
Name of F	Preparer/Title	•	Cont	act Phone Numb	er	·

Date

Contact Email Address